

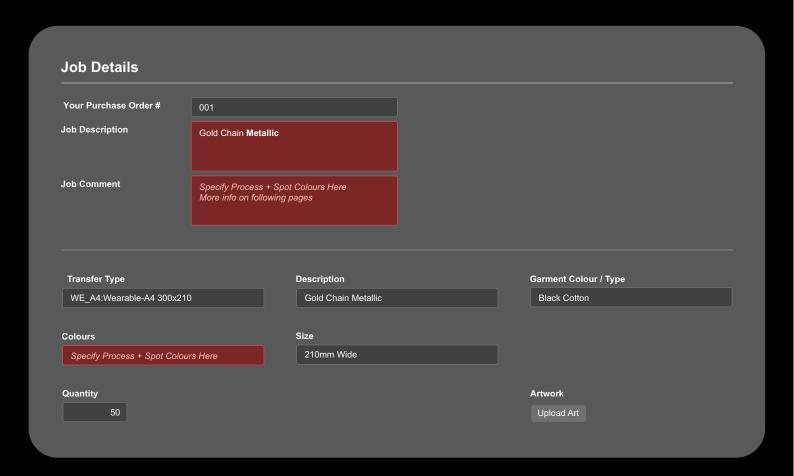
Supacoour.
We help you make it.

Ordering Requirements.

- 1. Add "Metallic" in the Job Description field.
- 2. Specify metallic process type and spot colours needed in both the Job Comment and Colour fields.
- 3. Fill in additional details as normal.

When you order SupaMetallic, we've made it Supaeasy with no additional pricing schemes. Simply select your preferred transfer type as normal (e.g. WE_A4, BL_LC, etc.)

For any questions you may have regarding SupaMetallic, please be sure to reach out to us, we're here to help you make it! - hello@supacolour.co.uk



SUDSIVICE Ordering Guide.

Colour Options.

SupaMetallic transfers are available in the colours provided below. You should have received a physical sheet to compare this to, and make the best selection for your design.

Each swatch has an associated "M-code", with numbers 1-28. This will make it Supaeasy to select the right colours for your design.





Spot Metallic.

This option is used when you only want specific colours in your artwork to be made metallic. To achieve this, vector artwork is necessary.

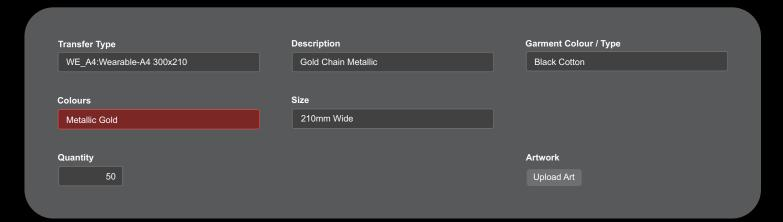
When ordering this option, create your artwork with CMYK values matching the provided Colour Option swatches.

List out what parts of your artwork is required to be metallic in the **Job Comment** and the **Colour** fields, using the M-codes and / or CMYK breakdowns.

Job Details				
Your Purchase Order #	001			
Job Description	Gold Chain Metallic			
	Spot Metallic M4, M5, M6			
Job Comment				
Transfer Type		Description	Garment Colour / Type	
WE_A4:Wearable-A4 300x210		Gold Chain Metallic	Black Cotton	
Colours		Size		
Spot Metallic - M4, M5, M6		210mm Wide		
Quantity			Artwork	
50			Upload Art	

Single Colour Metallic.

Using a single-colour design, specify the colour you want your artwork to be printed with in the Colour field - either Silver or Gold.

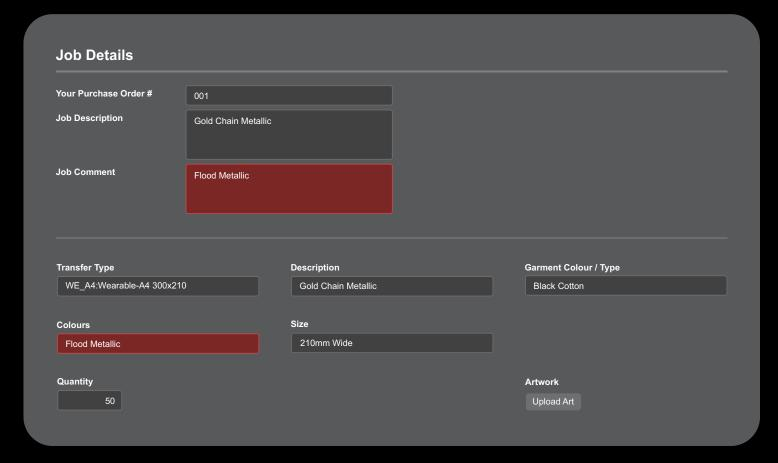


Flood Metallic.

With this option, we apply the silver ink to the entire artwork file. The metallic effect will be more visible in lighter colours and less visible in the darker.

Please Note: any white in your artwork will turn silver.

When ordering this option, please specify in both the **Job Comment** and **Colour** fields that the order is to use Flood Metallic.



For information about SupaMetallic please be sure to reach out to us. We're here to help you make it.

SUDACCOULL. We help you make it.





